EVERLIGHT

DATASHEET

Technical Data Sheet 5mm Infrared LED , T-1 3/4 IR333-A



Features

- High reliability
- High radiant intensity
- Peak wavelength λ p=940nm
- 2.54mm Lead spacing
- Low forward voltage
- Pb free
- This product itself will remain within RoHS compliant version.
- Compliance with EU REACH
- Compliance Halogen Free(Br < 900ppm, Cl < 900ppm, Br+Cl < 1500ppm)

Descriptions

- EVERLIGHT'S Infrared Emitting Diode (IR333-A) is
- a high intensity diode, molded in a Blue plastic package.
- The device is spectrally matched with phototransistor, photodiode and infrared receiver module.

Applications

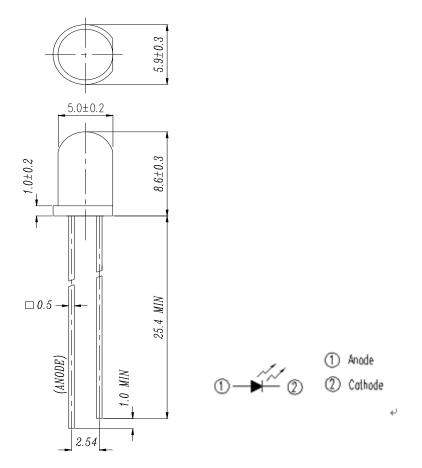
/

- Free air transmission system
- Optoelectronic switch
- Floppy disk drive
- Smoke detector
- Infrared applied system

Device Selection Guide

Part No.	Chip Material	Lens Color	
IR	GaAlAs	Blue	

Package Dimensions



Notes: 1.All dimensions are in millimeters 2.Tolerances unless dimensions ±0.25mm

Copyright © 2010, Everlight All Rights Reserved. Release Date : Dec.13.2016. Issue No: DIR-0000930 _V5

/

Absolute Maximum Ratings (Ta=25°C)

Parameter	Symbol	Rating	Units
Continuous Forward Current	$I_{\rm F}$	100	mA
Peak Forward Current(*1)	I_{FP}	1.0	А
Reverse Voltage	V _R	5	V
Operating Temperature	T _{opr}	$-40 \sim +85$	°C
Storage Temperature	T _{stg}	$-40 \sim +100$	°C
Soldering Temperature(*2)	T _{sol}	260	°C
Power Dissipation at(or below)	P _d	150	mW
25°C Free Air Temperature			

Notes: *1:I_{FP} Conditions--Pulse Width \leq 100 μ s and Duty \leq 1%.

*2:Soldering time ≤ 10 seconds.

Electro-Optical Characteristics (Ta=25°C)

Parameter	Symbol	Condition	Min.	Тур.	Max.	Units
		I _F =20mA	7.8	20	48	
Radiant Intensity	Ie	$I_F = 100 \text{mA}$ Pulse Width $\leq 100 \mu \text{ s}$,Duty $\leq 1\%$		85		mW/sr
		$I_F=1A$ Pulse Width $\leq 100 \mu s$, Duty $\leq 1\%$.		750		
Peak Wavelength	λp	I _F =20mA		940		nm
Spectral Bandwidth	Δλ	I _F =20mA		45		nm
		I _F =20mA		1.2	1.5	
Forward Voltage V _F	$V_{\rm F}$	$I_F = 100 \text{mA}$ Pulse Width $\leq 100 \mu \text{ s}$, Duty $\leq 1\%$		1.4	1.8	V
		$I_F=1A$ Pulse Width $\leq 100 \mu$ s ,Duty $\leq 1\%$.		2.6	4.0	
Reverse Current	I _R	V _R =5V			10	μA
View Angle	2 0 1/2	I _F =20mA		20		deg

Rank

/

Condition:I _F =20mA			Unit : mW/sr		
Bin Number	М	Ν	Р	Q	R
Min	7.8	11.0	15.0	21.0	30.0
Max	12.5	17.6	24.0	34.0	48.0

Note:

*Measurement Uncertainty of Forward Voltage: ±0.1V

*Measurement Uncertainty of Luminous Intensity: ±10%

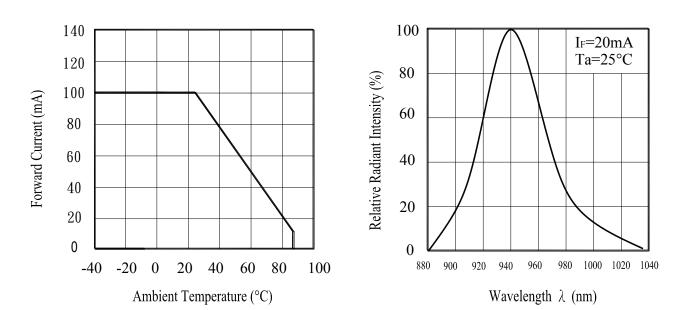
*Measurement Uncertainty of Dominant Wavelength ±1.0nm

Typical Electro-Optical Characteristics Curves

Fig.1 Forward Current vs.

Fig.2 Spectral Distribution

mbient Temperature



Peak Emission Wavelength vs.

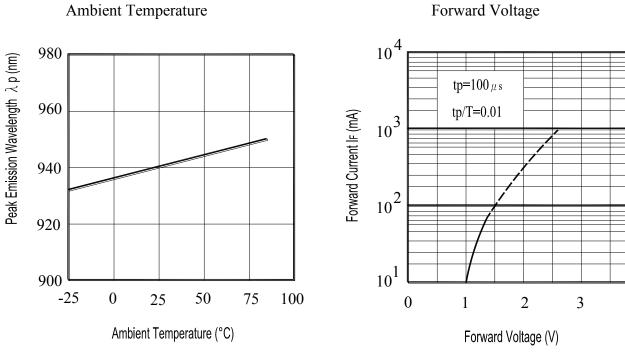
/

Fig.3

4

Forward Current vs.

Fig.4



Typical Electro-Optical Characteristics Curves

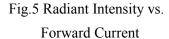
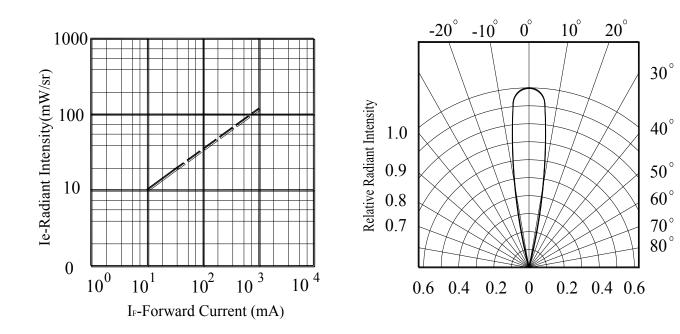


Fig.6 Relative Radiant Intensity vs. Angular Displacement



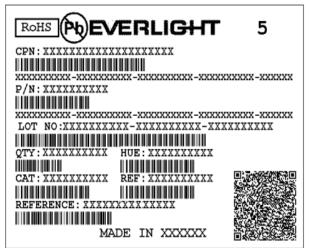
Copyright © 2010, Everlight All Rights Reserved. Release Date : Dec.13.2016. Issue No: DIR-0000930 _V5

/

Packing Quantity Specification

- 1. 200~500PCS/1Bag,5Bags/1Box
- 2. 10Boxes/1Carton

Label Form Specification



CPN: Customer's Production Number P/N : Production Number QTY: Packing Quantity CAT: Ranks HUE: Peak Wavelength REF: Reference LOT No: Lot Number X: Month Reference: Identify Label Number

DISCLAIMER

- 1. EVERLIGHT reserves the right(s) on the adjustment of product material mix for the specification.
- 2. The product meets EVERLIGHT published specification for a period of twelve (12) months from date of shipment.
- 3. The graphs shown in this datasheet are representing typical data only and do not show guaranteed values.
- 4. When using this product, please observe the absolute maximum ratings and the instructions for using outlined in these specification sheets. EVERLIGHT assumes no responsibility for any damage resulting from the use of the product which does not comply with the absolute maximum ratings and the instructions included in these specification sheets.
- These specification sheets include materials protected under copyright of EVERLIGHT. Reproduction in any form is prohibited without obtaining EVERLIGHT's prior consent.
- 6. This product is not intended to be used for military, aircraft, automotive, medical, life sustaining or life saving applications or any other application which can result in human injury or death. Please contact authorized Everlight sales agent for special application request.